# Applied Biosystems - 2720



### **GENERAL DESCRIPTION:**

The Applied Biosystems 2720 Thermal Cycler is an automated instrument, specifically designed for the amplification of nucleic acids using the GeneAmp Polymerase Chain Reaction (PCR) process. The instrument has an integrated 96-well sample block, which houses an internal Peltier heating/cooling unit. The sample block is made of aluminum to provide optimal thermal transfer rate. Platinum sensors provide a wide temperature range (4°C to 99.9°C), accurate measurements



( $\pm 0.25^{\circ}$ C from 35°C to 100°C) and long term stability and high reliability. The sample block accommodates several different types of MicroAmp® disposable tubes and plates, which must be used in order to create a sealed chamber.

### TECHNICAL DESCRIPTION:

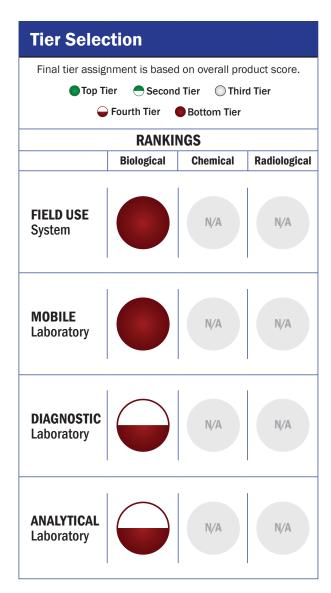
The Applied Biosystems 2720 Thermal Cycler allows for fast and easy detection of genetic signatures using Polymerase Chain Reaction (PCR). PCR uses naturally occurring biological components to amplify genetic material (RNA or DNA) from a variety of biological and environmental sources by making billions of copies from a single copy. This amplification process requires repetitive and precise cycling of temperatures provided by Peltier-based thermal cycling elements in the 2720 combined with specialized liquid reagents and plastic disposable reaction vessels. PCR amplifies specific genetic signatures (pathogens, human genetic signatures) only if they are present in the starting material.

### **CONTACT INFORMATION**

Applied Biosystems, Part of Life Technologies 5791 Van Allen Way Carlsbad, CA 92008 POC: Cain Murphy 760-603-7200 cain.murphy@lifetech.com www.lifetechnologies.com

## **COST**

- \$4,580/system
- \$1.50/analysis

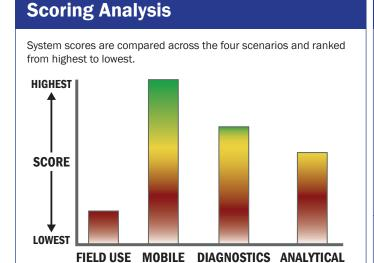


### **Notes**

The ABI 2720 is a traditional thermocycler that does not perform real-time analysis. This system is popular as a workhorse PCR machine. The lower rankings are a result of comparison to other devices with automation and optics.

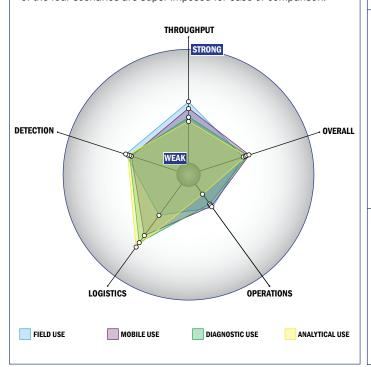
### **Survey Source**

Vendor and Internet Supplied Information



## Impact Chart

The Impact Chart is a spider graph representing specific categories and designed to give the reader a visual depiction of how a particular system is expected to operate across the four different scenarios. The score for each of the seven categories is presented as the percentage of the total possible score. Higher category scores extend the spokes of a graphic toward the outer edge of the chart. The area graphed for each of the four scenarios relates to how well the system performed in that scenario. Graphics for each of the four scenarios are super-imposed for ease of comparison.



## **Evaluation Criteria**

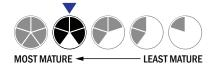


## Throughput:

- Between 60 minutes and 8 hours for detection
- Multiple samples, multiple tests/sample per run
- 349-96 samples every 2 hours
- The system could be adapted to a semi-automated system with some effort
- Device or system is intended for multiple detection assays
- 2 solutions, buffer, eluents, and/or reagents
- 2 components
- 10-20 minutes is required for set-up
- 3-5 steps are required for detection

### Logistics:

- Very brief (minutes-hours) training and minimal technical skills
- Approximately the size of a toaster
- · Between 5 and 25kg
- This system is not capable of transmitting data
- System or device has 110V electrical requirement
- The device is not intended for portable use
- Is commercially available
- The device is not intended for portable use
- Is commercially available



### **Operations:**

- Can be used from 4°C to 37°C
- Components must be frozen (-20°C)
- Performance is not influenced by relative humidity
- Between 6 months and 1 year shelf life
- 3-5 years expected life
- Results cannot be viewed in real-time
- The system is not capable of autonomy
- The system software is closed and not available for modification
- The system hardware is closed and not available for modification

### **Detection:**

- Possible the system could receive 510K clearance, no current efforts at this time
- Possible the system could receive FDA approval, no current efforts at this time
- $\bullet$  Less than 10  $\mu L$
- 1-100 CFU/mL of original sample
- 1-100 PFU/mL of original sample
- Manual kit not integrated with the system handles spore lysis